Horizon Korp.

100-500MHz 50W Class A High Performance Amplifier

Representative photo

HD31349

- **Class A 50W linear amplifier**
- * 100-500MHz broadband
- ✤ 50dB typical gain
- +/- 0.7dB typical gain flatness
- * Temperature-compensated bias
- S0 ohms input/output
- * Includes disable pad and SMA connectors

device technologies for optimum performance and maximum ruggedness.

* Available with heatsink and fan

The HD31349 is a cost-efficient Class A high performance pallet amplifier, perfect as a laboratory amplifier, or as a driver stage in industrial, medical, scientific or FM/TV broadcast systems. It exhibits excellent full power and back-off linearity, and utilizes a combination of three active

Specifications $V_{supply} = +28VDC$, $I_{DQ} = 6.9A$, $P_{out} = 50W$, $T_{base} = 25^{\circ}C$, $Z_{load} = 50\Omega$							
Parameter	Min	Тур	Max	Units			
Freq. Range	100		500	MHz			
P _{1dB}		>75		W			
Input Power		-3	0	dBm			
Gain	47	50		dB			
Gain Flatness		+/-0.7	+/-1.5	dB			
Drain Current		7.2	7.5	А			
Efficiency	24	25		%			
IRL		-23	-14	dB			
f ₂		-44	-34	dBc			
f ₃		-31	-23	dBc			
IMD_{3} 50W PEP, Δf =10kHz and Δf =100kHz. See Fig. 2 for 25W PEP.		-39	-32	dBc			
Dimensions	2.75 X 5.60 X 1.00 (69.85 X 142.24 X 25.40)			inch (mm)			

Maximum Ratings Operation beyond these ratings may damage amplifier.				
Parameter	Value			
V _{supply}	24-28VDC			
Bias Current	6.9A			
Drain Current	8.0A			
Load Mismatch*	5:1			
Housing Base Temperature	65°C			
Storage Temperature	-40°C to 85°C			

*All phase angles, 50W forward power, current limited to 8.0A.

Option Ordering Info		
Heatsink and fan	HD31349-HSF	

HD31349



54

53

52

51

50

49 48

47

46

45

44

100

Gain (dB)

100-500MHz 50W Class A High Performance Amplifier

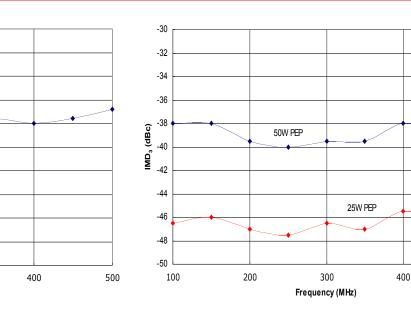


Figure 2: HD31349 Typical IMD₃ @ 50W and 25W PEP, Δf =10kHz and Δf =100kHz.

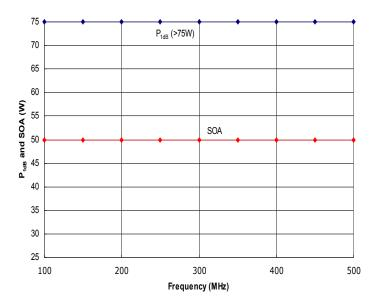


Figure 4: HD31349 Typical P_{1dB} and Safe Operating Area (SOA). The amplifier is capable of delivering much more power than it is safe to generate. Do not exceed the SOA shown above without first contacting HD Communications Corp. to discuss your application.

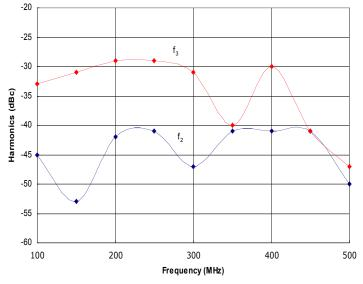




300

Frequency (MHz)

200



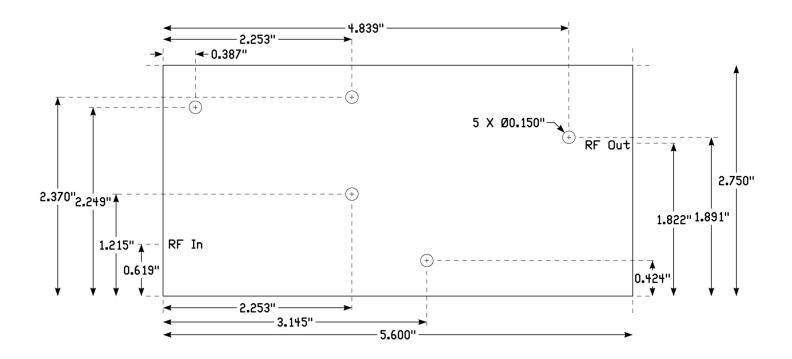


500



100-500MHz 50W Class A High Performance Amplifier

Amplifier Mounting Hole and RF Locations



HD31349



100-500MHz 50W Class A High Performance Amplifier

Instructions for Amplifier Use

- 1) If not supplied with a heatsink, apply a layer of high quality thermal grease (Wakefield Type 120 or equivalent) to the underside of the amplifier housing. Thinner is better, but ensure that when mounted to your heatsink, contact across the *entire* module base is made. Gaps and air bubbles will significantly reduce cooling, leading to possible amplifier damage. Use five #6-32 screws to mount the amplifier to your heatsink. *Although not required, a high performance thermal compound (Wakefield Type 122 or equivalent) may be used, and will enhance ruggedness and extend amplifier lifetime by reducing output transistor die temperature.*
- 2) Guarantee sufficient airflow through the heatsink fins to keep the maximum housing base temperature at or less than that specified in the Maximum Ratings section. Contact HD Communications Corp. for details on how to qualify your heatsink's performance, if needed.
- 3) Connect a proper signal source to the RF IN connector, and desired load to the RF OUT connector. Torque connectors to industry standards for the type supplied with the amplifier.
- 4) Connect DC V_{supply} and Ground wires to the terminal and pad provided. Ensure that the connections are of proper polarity, and within the voltage range in the Maximum Ratings section.
- 5) Apply DC power then sufficient RF drive to achieve desired output level. Ensure that the Safe Operating Area (SOA) power level indicated in Figure 4 is not exceeded, or amplifier damage may occur, and will void the warranty.
- 6) To disconnect the amplifier, first remove the RF drive, then DC power, then the RF connections.

Contact us at <u>sales@rfcomp.com</u> with any questions, or for special options, testing requirements, and/or operating conditions not specified in this document.

Document Control

Revision	Date	Notes	
А	8-11-2016	Initial release.	